MITSUBISHI FUSO CANTER



NOTE: These specifications are subject to change without notice.

Some of the equipment shown in the product photos are optional.

Please contact your local MITSUBISHI FUSO dealer (for african countries) for detailed specifications and equipment available in your market.







Lifetime value. Lower cost of operation is one important element. Another is longer vehicle life, so the profits keep rolling in. So, besides being fuel-efficient, our trucks and buses require less frequent maintenance. Comfortable and easier to drive and maintain, they reduce driver fatigue, making them safer as well. Built rugged and durable, they are backed by service and support second to none.

Economy

Performance, utility, longevity: Mitsubishi engines have it all. Smooth-shifting transmissions enhance fuel economy.

Design and Drivability

Aerodynamic contours increase fuel efficiency. Drivability and comfort keep drivers fresh and alert.

Service and Support

Easier, less frequent maintenance plus outstanding service and sort mean more time on the road.

02

Power Delivered Affordably and Reliably





The power your business relies on

Reliable and economical, Canter engines have plenty of power for light-duty needs. With cleaner emissions, too.



4D34-2AT4 Diesel 3.907 ℓ (with Turbo charger)

4D34-2AT5 Diesel 3.907ℓ

81kW (110PS) /2,900rpm (EC)*

(with Turbo charger)

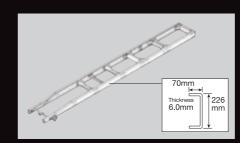


Values are net, i.e., values measured in conditions approximating those when the engine is mounted in vehicle.



Rigid cab and chassis

High rigidity in cab and chassis contribute to outstanding safety and durability.



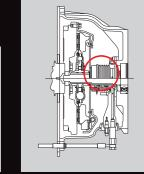
G.V.W. 8.0 ton frame

This stronger, more rigid frame increases durability when hauling heavier loads.



Aluminum transmission case

The aluminum pot-type transmission case dissipates heat more efficiently, making this transmission quieter and more durable.



Direct power cylinder clutch

This clutch works more smoothly, increasing durability as well as drivability.



Translucent coolant tank

This white, translucent tank makes it easy to check coolant level.



High performance battery

Standard on all models. Ensures stable supply of electrical power.



Tubeless tires (option)

Self-sealing when punctured. Prevents air loss, improving safety.

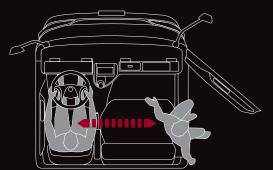
And for Those Who Get the Job Done





A better space in which to think and work

It's easier to get into this cab. Easier to move around as well. Ergonomic cab design improves drivability and reduces driver fatigue, enhancing safety and reliability.



Free roving interior with in-dash gearshift

Moving the gearshift to the dashboard not only makes driving more comfortable. It makes it easier to move around the cabin.



In-dash gearshiftOff the floor and out of



parking brake
Right beside the driver
and easier to use.

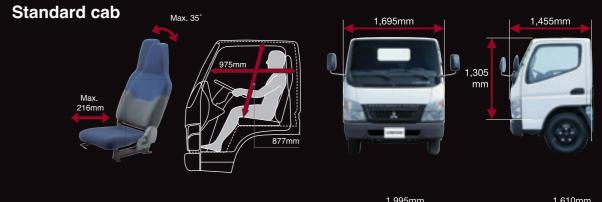


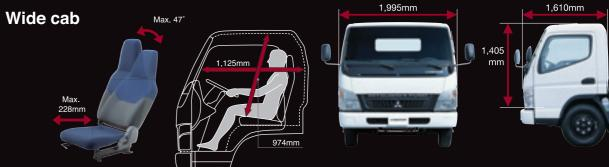
Relaxed driving position
Improves drivability,

reduces driver fatigue.

Big cab, great seats

To top-in-its-class cab size, we have added reclining and front-back adjustable seats.







Tachometer (option)

An optional tachometer is available in the redesigned, even more easy to read meter cluster.



Power steering



steering wheel



Seat back pocket (driver's seat)



Coat hook (except for double cab)

Active and Passive Protection



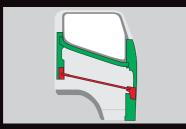


Rigid cab

Rigid box and door-well frames, side impact beams, and reinforced cab floor protect all riders in case of collisions.



Box frame



Door side beam



ELR seat belt

This ELR-equipped three-point seat belt allows freedom of movement until it is needed for safety's sake.



Exhaust break system

Butterfly-valve type exhaust break is standard equipment. Improves braking performance and also extends brake life.



Passenger-side cab tilt lever

Allows roadside tilting without standing in traffic.



Halogen headlights

Brighter beam and wide beam pattern improve driving safety at night.



Wipers with integrated washer nozzlesNozzles moving with windshield wipers spray entire window. The result? Better cleaning.



Wider opening door

950mm opening makes it easier to get in and out.




Definitely a step up

The big step also makes it easier to get in and out of the cab.



No need to bow

The tall roof lets driver and riders get in and out in nearly standing position.



Fog lamps (option)

For greater driving safety when visibility is poor



Under view mirror (option)

Improves safety by showing what is in the blind spot below the front of the truck.



Reverse warning buzzer (option)Sounds to warn bystanders when truck is

acking up

LINE-UP

OPTIONAL EQUIPMENT & BODY COLORS

FE Series

A choice of standard or wide cab makes FE series trucks the perfect choice for numerous applications.



FG Series

FG series trucks are equipped with four-wheel drive that will keep your business moving on unpaved or mountain roads, in rain or sunshine.



G.V.W. 5.5 ton



LINE-UP	
G.V.W. ton	5.5
Wheelbase mm	3,460
Engine model	4D33-6A
Wide cab	FG83CE6L/R FG83CE6WL/R



INTERIOR Overhead shelf Floor console



2-DIN box with lid



Heater and defroster



AM/FM radio & CD stereo with AUX/USB input



Tool box with padlock *Toolboxes are available with or without padlock. and spare tire *Photograph shows toolbox with padlock.

Heavy duty battery

13 Fuel tank 170lits (dm³) with key



*The FE85CG6RB chassis for bus body is available only in natural white.

Great quality, great support

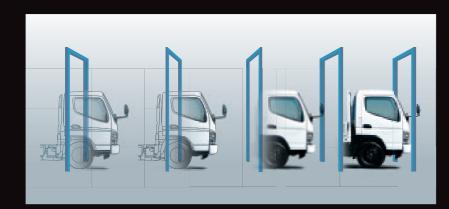




Here when you need usMitsubishi FUSO dealers are staffed with highly qualified technicians.



Ready to meet any testMitsubishi FUSO vehicle designs are rigorously tested,
on the road as well as on our state-of-the-art test track.



Quality gatesNo Mitsubishi FUSO truck is delivered to customers without first passing through 11 quality validation gates that are integral parts of the FUSO Product Development System.

MITSUBISHI FUSO GENUINE PARTS

Accept no substitutes

Only genuine Mitsubishi FUSO parts are designed and built to the strict quality standards required for best performance.



Quick and reliable service

No one in the world understands our vehicles better than our carefully trained technicians. No one can detect and solve problems more quickly and reliably.





WE PROMISE

To keep your trucks delivering valueEvery Mitsubishi FUSO vehicle comes with a list of eight promises to provide the world-class service



12

